

MATERIALS AND ACCESSORIES

KONE Design Collection

CREATING THE PERFECT ELEVATOR

When it comes to creating a consistent look and feel throughout your building, elevators play a key role. By freely combining KONE's flexible and versatile selection of materials and accessories, you can create an elevator interior that matches your building's design perfectly.

HOW TO CREATE YOUR CUSTOM ELEVATOR DESIGN

Our wide range of available choices ensures that you can find the perfect combination to match your building's design, budget, and intended use requirements. For example, if durability and comfort are important, stone flooring is long-lasting and maintains its appearance even under heavy use, while colored or wood laminate wall finishes help to create a warm ambience inside the car. For a more exclusive look and feel, our new patterned steel and 3D glass finishes can really make your elevator stand out.

Select your ceiling design

KONE offers a wide range of different ceiling designs, equipped with modern and innovative lighting solutions that help create just the right atmosphere inside the elevator. Our ceilings are designed to give the best possible lighting quality while avoiding glare, ensuring every elevator trip is a pleasant and safe one. KONE's lighting solutions are also energy efficient – our LED lights use 80% less energy than traditional halogen lights.

Choose your accessories

Our accessories are designed to increase convenience for passengers, and include options such as handrails, seats, car operating panels, information screens, and tenant directories. KONE accessories have been designed to meet the specific requirements of different users and building types. For example, we offer special graphics designed for car operating panels in senior housing and children's hospitals, as well as customizable solutions for office, hotel, and retail environments.

MATERIALS AND ACCESSORIES FOR ALL PURPOSES

This catalog presents our complete selection of elevator car interior materials and accessories. The options are grouped into three categories: basic, standard, and premium. Premium materials and accessories have been created using exclusive materials and components.

For more design inspiration, take a look at the KONE Design Collection car interiors at www.kone.XX/XXXX. Consult your KONE sales contact to discuss your final interior selection and to get any additional information and support you may need.

MIX & MATCH CAR ELEMENTS



Accessories and materials



CL71

Lighting: T5 fluorescent tubes

Finishing: PP10 White painted RAL9010

ST4 Silver brushed stainless steel



CL88

Lighting: LED spot

Finishing: ST4 Silver brushed stainless steel

MP1 Silver mirror polished stainless steel

MP2 Golden mirror polished stainless steel



CL95

Lighting: T5 fluorescent tubes

Finishing: ST4 Silver brushed stainless steel

MP1 Silver mirror polished stainless steel



CL80

Lighting: LED spot

Finishing: **PP10** White painted RAL9010

ST4 Silver brushed stainless steel

MP1 Silver mirror polished stainless steel



CL91

Lighting: T5 fluorescent tubes

Finishing: **PP10** White painted RAL9010

ST4 Silver brushed stainless steel



CL103

Lighting: T5 fluorescent tubes

Finishing: **PP10** White painted RAL9010

ST4 Silver brushed stainless steel

Aluminium



Round aluminium tube with black plastic end caps



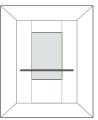
Curved ends silver brushed



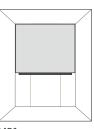
Round curved aluminium tube with black plastic end caps



HR61 Round silver brushed



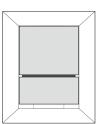
MR1 Partial width, partial height



Full width, partial height



MR1 Partial width, medium height



Full width, full height

WALLS

Painted steel



PP10* Pure White



PP18* Linen Brown



PP20* Wool Gray



PP22* Fresh Green

Metallic painted steel



METP1* Champagne



METP2* Cosmo Red

Brushed stainless steel



F1* Asturias Satin



ST4* Silver

* Available also for front wall

FLOORS

PVC



D-6 Light Brown



D24 Moon White



D25 Rocky Gray



D26 Lava Stone



D27 Saturn Brown



D29 Mars Red



D30 Galaxy



D31 Bamboo

Patterned PVC



DG01 Browny



DG02 Chessboard



DG03 Puzzle soft



DG04 Puzzle bright



DG05 Legno



DG06 Blusher

CEILINGS



CL70

Lighting: T5 fluorescent tubes

Finishing: **ST4** Silver brushed stainless steel

MP1 Silver mirror polished stainless steel



CL72

Lighting: **LED** tubes

Finishing: PP10 White painted RAL9010

ST4 Silver brushed stainless steel



CL97

Lighting: LED square

Finishing: ST4 Silver brushed stainless steel

MP1 Silver mirror polished stainless steel

MP2 Golden mirror polished stainless steel




CL195

Direct lighting: **LED** spot Indirect lighting: LED strip

Center panel finishing: PP10 White painted RAL9010

Back panel finishing: **PP10** White painted RAL9010





HANDRAILS

Stainless Steel



HR62 Square silver brushed



HR62 Square golden mirror polished stainless steel



HR64 Bended silver brushed EN81-70 compliant AS1735.12 compliant G compliant



HR64Bended golden mirror polished stainless steel



HR65 Bended silver brushed



HR65 Bended golden mirror polished stainless steel

Brushed stainless steel



HR81 Self standing handrail Silver brushed



HR81 Self standing handrail Golden brushed

Wood



HR71**
Round
Light Wood with brushed
stainless steel fixings (WLF)



HR71**
Round
Dark Wood with brushed
stainless steel fixings (WDF)

** Golden brushed stainless steel fixings also available

WALLS

Brushed stainless steel



ST2* Golden

Satin stainless steel



MP6 Silver

Textured stainless steel



TS2* Flemish Linen

* Available also for front wall

Mirror polished stainless steel




Silver



MP2* Golden



MP4* Copper



MP5* Black

Indirect steel



ST21S*



ST21G* Golden

Etched stainless steel



ST26S Silver Swing



ST28S Silver Pop



ST31S Silver High-rise



ST32S Silver Pleat




ST33S Silver Curve



ST34S Silver Diamond



ST35S Silver Harmony



ST36S Silver Graphics





ST37S Silver Chain



ST38S Silver Ornament



ST26G Golden Swing



ST28G Golden Pop



ST31G Golden High-rise





ST37G



ST33G Golden Curve



ST34G Golden Diamond



ST35G Golden Harmony



ST36G Golden Graphics



Golden Chain



ST38G Golden Ornament

WALLS

Wood pattern laminate



L88 Cane



L89 Sand Oak



L90 Cherry



L91 Colorado White

3D laminate



L101 Black



L102 Cream White



L103 Cappuccino



L104 Strawberry Red

FLOORS

Real stone




M3R Black Golden Sand



G1R Rose Black



G2R Green Black



G4R Gray Black

Artificial stone



M4R Natural White



M5R Pebble Gray



M7R Light Sand



M8R Shell White

Accessories and materials

CEILINGS





WALLS

Printed stainless steel



PS6 Hong-Kong Lights



PS7 Delicate Cool



PS8 Dot Cloud

Patterned glass



G5 Silver Flow



G6 White diamond



G8 Blue Flow



G10 Magic Twist



Classic Bamboo



G101 Mirror Stripes

Colored glass



G102 Copper Mirror



G103 Ocean Blue



G104 Bronze



G105 Bright White



G106 Ruby Red



G107 Black Pearl

Steel







Also available as acid proof

Painted steel





PP20 Wool Gray

PP22 Fresh Green





METP1 METP2 Champagne (metallic) Chile Red (metallic)



Silver

TS2

ST21G Gold

Z F1 ST4*
Primer painted Asturias Satin Silver F1





Golden



Copper



** Only available for car door

Etched stainless steel

Flemish Linen Silver





ST26S Silver Swing



ST31S Silver High-rise




ST28S Silver Pop



ST37S Silver Chain

Glass





Transparent

ST4 Silver (Frame color)


CEILINGS



Lighting: T5 fluorescent tubes

Finishing: ST4 Silver brushed stainless steel

MP1 Silver mirror polished stainless steel



CL71

Lighting: T5 fluorescent tubes

Finishing: PP10 White painted RAL9010

ST4 Silver brushed stainless steel



CL72

Lighting: LED tubes

Finishing: **PP10** White painted RAL9010

ST4 Silver brushed stainless steel



CL80

Lighting: **LED** spot

Finishing: PP10 White painted RAL9010

ST4 Silver brushed stainless steel

MP1 Silver mirror polished stainless steel



CL88

Lighting: LED spot

Finishing: ST4 Silver brushed stainless steel

MP1 Silver mirror polished stainless steel

MP2 Golden mirror polished stainless steel



CL91

Lighting: **T5** fluorescent tubes

Finishing: **PP10** White painted RAL9010

ST4 Silver brushed stainless steel



CL94

Lighting: T5 fluorescent tubes

Finishing: **PP10** White painted RAL9010

ST4 Silver brushed stainless steel



CL95

Lighting: T5 fluorescent tubes

Finishing: ST4 Silver brushed stainless steel

MP1 Silver mirror polished stainless steel

CEILINGS



CL97

Lighting: LED square

Finishing: **ST4** Silver brushed stainless steel

MP1 Silver mirror polished stainless steel

MP2 Golden mirror polished stainless steel



CL103

Lighting: T5 fluorescent tubes

Finishing: **PP10** White painted RAL9010

ST4 Silver brushed stainless steel



CL151

Lighting: LED panel

Finishing: ST4 Silver brushed stainless steel

MP2 Golden mirror polished stainless steel

Diffuser finishing:





Geometric



CL162

Direct lighting: LED spot lighting Indirect lighting: T5 fluorescent tubes

Suspending panel finishing:

MP1 Silver mirror polished stainless steel

MP2 Golden mirror polished stainless steel

Back panel finishing: PP10 White painted RAL9010



CL181

Lighting: LED tubes

Finishing: MP1 Silver mirror polished stainless steel

MP2 Golden mirror polished stainless steel



CL195

Direct lighting: LED spot Indirect lighting: LED strip

Center panel finishing: **PP10** White painted RAL9010

Back panel finishing: **PP10** White painted RAL9010



CL196

Direct lighting: LED spot Indirect lighting: LED strip

Center panel finishing: PP10 White painted RAL9010

Side panel finishing: PP10 White painted RAL9010

MP1 Silver mirror polished stainless steel MP2 Golden mirror polished stainless steel



HANDRAILS

Aluminium



HR31 Round aluminium tube with black plastic end caps



HR34 Round curved aluminium tube with black plastic end caps

Stainless Steel



HR61 Round silver brushed



HR61Round golden mirror polished stainless steel



HR62 Square silver brushed



HR62 Square golden mirror polished stainless steel



HR64 Bended silver brushed EN81-70 compliant AS1735.12 compliant G compliant



HR64
Bended golden mirror polished stainless steel



HR65 Bended silver brushed



HR65
Bended golden mirror polished stainless steel

Brushed stainless steel



HR24R Curved ends silver brushed



HR81 Self standing handrail Silver brushed



HR81 Self standing handrail Golden brushed

Wood



HR71**
Round
Light Wood with brushed
stainless steel fixings (WLF)



HR71** Round Dark Wood with brushed stainless steel fixings (WDF)

** Golden brushed stainless steel fixings also available

WALLS

Painted steel







* Available for front wall

Metallic painted steel





METP1* Champagne

METP2* Cosmo Red

Brushed stainless steel






F1*

Asturias Satin

Scotch brite steel



Satin stainless steel

Textured stainless steel




TS2* Flemish Linen

Mirror polished stainless steel









MP1* Silver

MP2* Golden

MP4* Copper

MP5* Black

Printed stainless steel



PS6 Hong-Kong Lights





PS7 Delicate Cool

PS8 Dot Cloud

WALLS

Indirect steel





* Available for front wall

ST21S* Silver

1S* ST21G* er Gold

Etched stainless steel







ST28S Silver Pop



ST31S Silver High-rise



ST32S Silver Pleat



ST33S Silver Curve



ST34S Silver Diamond



ST35S Silver Harmony



ST36S Silver Graphics



ST37S Silver Chain



ST38S Silver Ornament



ST26G Golden Swing



ST28G Golden Pop



ST31G Golden High-rise



ST32G Golden Pleat



ST33G Golden Curve



ST34G Golden Diamond



ST35G Golden Harmony



ST36GGolden Graphics



ST37G Golden Chain



ST38G Golden Ornament

Wood pattern laminate



L88 Cane



L89 Sand Oak



L90 Cherry



L91 Colorado White

WALLS

3D laminate



L101 Black



L102 Cream White



L103 Cappuccino



L104 Strawberry Red

Patterned glass



G5 Silver Flow



G6 White Diamond



G8 Blue Flow



G10 Magic Twist



G11 Classic Bamboo

G101 Mirror Stripes

Colored class



G102 Copper Mirror



G103 Ocean Blue



G104 Bronze



G105 Bright White



G106 Ruby Red



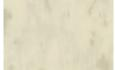
G107 Black Pearl

FLOORS

PVC



D-6 Light Brown



D24 Moon White



D25 Rocky Gray




D26 Lava Stone



D27 Saturn Brown



D29 Mars Red



D30 Galaxy



D31 Bamboo

Patterned PVC



DG01 Browny



DG02 Chessboard



DG03 Puzzle Soft



DG04 Puzzle Bright



DG05 Legno




DG06 Blusher

Real stone



M3R Black Golden Sand



G1R Rose Black



G2R Green Black



G4R Gray Black

Artificial stone



M4R Natural White



M5R Pebble Gray



M7R Light Sand



Р

M8R Shell White

TENANT DIRECTORY



The printed tenant directory is completely customizable and can be easily updated according to the customer's needs.

Sizes



TD1



Directories can be installed either vertically or horizontally.

Frame finishing: satin aluminum (only one finishing in SOC)

DIGITAL INFO SCREEN



Standard version, 8.4" display Surface mounted

IS15 Premium version, 15" display Surface mounted

Additional features may be available. Consult your sales representative for more information.

Frame finishing: satin or mirror polished stainless steel

BUFFER RAILS









Wood





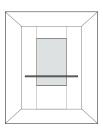


Silver



Gold

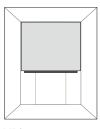
MIRRORS



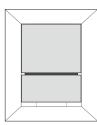
Partial width, partial height



Partial width, medium height



Full width, partial height



Full width, full height

KONE provides innovative and eco-efficient solutions for elevators, escalators, automatic building doors and the systems that integrate them with today's intelligent buildings.

We support our customers every step of the way; from design, manufacturing and installation to maintenance and modernization. KONE is a global leader in helping our customers manage the smooth flow of people and goods throughout their buildings.

Our commitment to customers is present in all KONE solutions. This makes us a reliable partner throughout the life cycle of the building. We challenge the conventional wisdom of the industry. We are fast, flexible, and we have a well-deserved reputation as a technology leader, with such innovations as KONE MonoSpace®, KONE NanoSpace™ and KONE UltraRope®.

KONE employs close to 52,000 dedicated experts to serve you globally and locally.

KONE CORPORATION

Head office

Kartanontie 1 P.O. Box 8 FI-00331 Helsinki Finland Tel. +358 (0)204 751

Corporate offices

Keilasatama 3 P.O. Box 7 FI-02151 Espoo Finland Tel. +358 (0)204 751

www.kone.com